All Rights Reserved

Materials and specifications are subject to change without notice. Featured machines in photos may include additional equipment. See your XCMG dealer for available options.





XCMG European Sales and Services GmbH Add: Europark Fichtenhain B 4,47807 Krefeld, Deutschland Tel: +49 |0) 2151 8209 351

Fax: +49 (0) 21 51-82 09-499 E-mail: Europe@xcmg.com

**XUZHOU CONSTRUCTION MACHINERY GROUP IMP. & EXP. CO., LTD** Add:No.1, Tuolanshan Road, Xuzhou Economic Developing Zone, Jiangsu,

China 221004

Tel: +86 10)516 8773 9228 Fax: +86 (0) 516 8773 9230 E-mail: Europe@xcmg.com







Rated Power: 11.8 kW Operating Weight: 2,050 kg Standard Bucket Capacity: 0.04 m<sup>3</sup>





#### **INTRODUCTION OF XCMG**

Founded in 1943, XCMG is a multinational corporation with the most comprehensive range of competitive, influential products in the construction machinery industry. Our business covers eight key areas: construction machinery, heavy trucks, mining machinery, sanitation machinery, machinery components, construction, finance, and the ICT industry.

XCMG has established a global R&D network with a total of six centers in China, the US, Germany, Brazil and India, with the China national technology center at its core. In addition to a number of manufacturing bases in China, the US, Germany, the Netherlands, Poland, Austria, Brazil, India, and Uzbekistan, we possess two complete machine brands (XCMG, Schwing), and several component brands including FT and AMCA. The strength of this global R&D network and the manufacturing operations made XCMG the industry-leading global construction equipment manufacturer that it is today.

For more than 30 years, XCMG has been sowing the seeds of overseas development as the No. 1 exporter in China's construction machinery industry. Today, we have 42 branches and offices, 315 distributors, and 526 contractors in 188 countries and regions worldwide and are still growing rapidly.

#### **XCMG IN EUROPE**

Since its foundation in 2012, XCMG is gradually establishing a complete network including: R&D department, local distribution, supply chain management and an integrated customer services and training center. Nowadays, with 3 branches, XCMG has over 100 multinational employees in Europe, of which more than 50 % are R&D engineers:

ERC: XCMG European Research Center GmbH

**EPC: XCMG European Purchasing Center GmbH** 

ESS: XCMG European Sales and Services GmbH

Our local professional R&D team and our cutting-edge innovation platform guarantee that our products are carefully crafted to the smallest detail according to the diverse needs of European customers.











XCMG XE20E can deliver substantial benefits on a wide variety of projects, especially in tight corners that demand precision control and state-of-the-art performance. The XE20E features the following highlights: economy, retractable undercarriage, efficiency and versatility, comfortability and easy access for maintenance.

### ➤ Economy

The XE20E is equipped with imported Kubota engine, which meets the Euro V emission standard, economy and high reliability; it has strong green power and excellent performances.

#### Retractable undercarriage

With the standard hydraulic retractable undercarriage, it can easily pass through narrow doorways or gates. The undercarriage guarantees the operator better stability together with improved lifting and loading performance.



1300mm





### Efficiency and versatility

The working mechanism can deflect to the left and right by 75 and 60 degrees respectively, which enables it to make compound slewing operations with upper structure, so that the machine can excavate ground while standing parallel to the wall. AUX1 plus AUX2 line as standard can meet the needs of diversified attachments. Besides, the left and right electric proportional joysticks can bring more comfortable operating experience

#### **COMFORTABILITY**

To ensure operator comfort, we offer a spacious cab with heating function and fresh-air conditioner system to provide more comfortable operating conditions. This machine is designed in an operator friendly manner – providing optimal ergonomics for operators of all sizes. Access to the seat is convenient thanks to the large entry.



#### > Large Operator Room with Ergonomic Control Layout





#### **▶** Easy Service Access

The XE20E is developed with particular attention to the ease of service access. With a centralized layout for the daily maintenance of all main components, engine and other vital components can be inspected quickly and easily.



- Water separator
- 2 Air filter
- 3 Start motor
- DC generator
- 6 Coolant

The XE20E is designed for lower maintenance costs with longer service intervals—resulting in more machine availability on-site. Moreover, skilled XCMG-trained technicians are available to provide extra support when needed.





#### **■** Engine

	XE20E
Model	Kubota/D902/EU Stage V
Number of cylinders	Diesel/Liquid, forced circulation
Rated power at 2300 rpm	3
Bore × stroke	898 cm³
Power output	11.8 kW (15.8 hp) /2300 rpm (ISO 14396)
Max. torque	51.3 Nm/1800 rpm
Piston displacement	72 mm×73.6 mm
Alternator	12 V/40 A
A: CII	

#### ■ Undercarriage

Retractable undercarriage. The heavy-duty crawler chassis is very resilient with its fully welded, stress-free structure.

Long service life is ensured by the use of first-class materials: hydraulic chain adjusters with shock-absorbing return springs, lifetime-lubricated track rollers and idlers.

#### • Number of rollers and track shoes

	XE20E
Track rollers (per side)	3
Track shoes	Rubber
Shoe width	230mm
Overall track length	1564mm

#### **■** Environment

Noise levels comply with environmental regulations (dynamic values).

	XE20E
Noise level LwA (ISO 6395)	93db

#### ■ Swing mechanism

#### • Swing system

	XE20E
Boom swing, left	75°
Boom swing, right	60°
Slew rate	8r/min

#### ■ Drive

#### Speed & traction

	XE20E
Digging force, standard arm (ISO 6015)	8KN
Digging force, bucket (ISO 6015)	16KN

#### ■ Digging forces(ISO6015)

	XE20E
Travel speed (low - high)	2.2- 3.1km/h
Maximum traction	14KN
Maximum gradeability	30°

#### ■ Hydraulic system

The key hydraulic parts that adopt the latest technological achievements have lower energy consumption, quicker response, more precise control, smaller impact; maintain stronger digging capacity; and show excellent working efficiency. The power of the engine and the hydraulic system are perfectly matched to ensure the best fuel economy, improved fuel utilization and reduced operating cost. The new hydraulic system provides sufficient oil flow for each working mechanism to gain higher working efficiency.

#### • Pump flow and system pressure

	XE20E
Main pumps, type:	Load-sensing axial-piston pump with variable displacement
Rated flow of main pump:	64.4 l/min
Working pressure	25.3Mpa
Travel system pressure	21Mpa
Swing system pressure	11Mpa
Pilot system pressure	3.5Mpa

#### ■ Fluid capacities

	XE20E
Hydraulic capacity	20L
Fuel tank capacity	25L
Engine oil capacity	3.8L
Hydraulic system	16L
Cooling system	4L

#### ■ Weight

	XE20E
Operating weight with cab	1975kg
Ground pressure with rubber tracks	28Kpa
ransport mass (no attachments)	1935kg
Veight of rubber tracks	106kg

#### **■** Digging forces (ISO)

Digging force, standard arm (ISO6015)	8KN
Digging force, bucket (ISO6015)	16KN

DXCMG

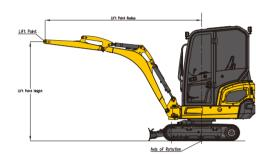


## Dimensions & Working Range

### XE20E

#### ■ Cabin • standard arm(1190mm) • extended undercarriage • without bucket

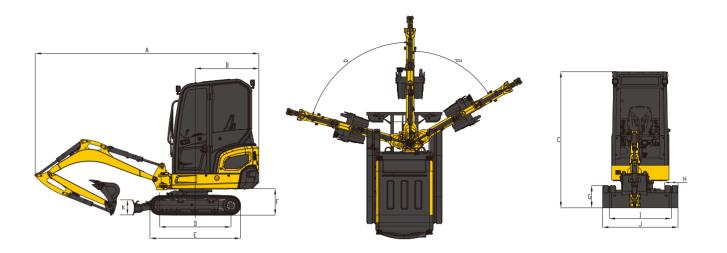
LO Belle Helek	ð			Œ∙			Max Radius(mm)		
Lift Point Height	Lift At Max Radius(Kg)	1.0 m	2.0 m	3.0 m	Lift At Max Radius(kg)	1.0 m	2.0 m	3.0 m	Max Raulus(IIIIII)
3m	*314.1				*314.1				2,300
2m	*350.3			*341.1	*350.3			*341.1	3,214
1m	*340.6		*562.3	*394.9	*340.6		*562.3	*394.9	3,514
0m	*328.4		743.9	*420.4	*328.4		744.8	*420.4	3,495
-1m	*323.4	*1043.3	*621.3	*337.4	*323.4	*1,043.3	*621.3	*337.4	3,057
-2m	*537				*537				1,832



: Over side or 360°

1.The lifting capacity is based on the ISO10567 standard.
2.\* = The maximum lifting capacity is limited by the hydraulic capacity of the machine.
3.The lifting capacity does not exceed 87% of the hydraulic capacity or 75% of the tipping load when the machine stands on level and firm ground.
4.The operator should be familiar with the machine operation and maintenance manuals. Local regulations concerning the safe operation of machinery must be followed at all times.
5.The lift diagrams only covers machines that are originally built by XCMG: without lifting chains and any other lifting equipment.
6.When the excavator is used to lift or handle materials, local regulations must be observed.





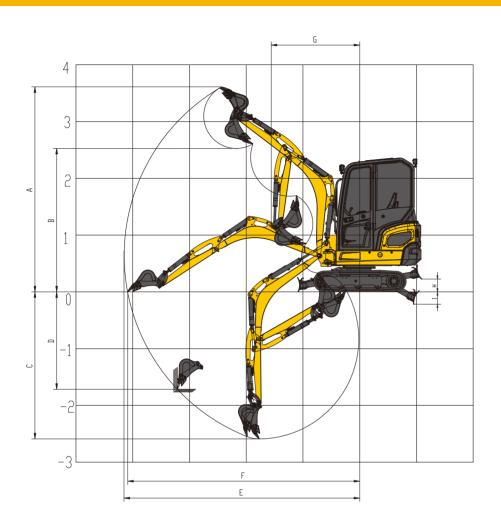
#### **■** Dimensions

		XE20E
Α	Overall Length- mm	3860
В	Minimum Tail Swing Radius- mm	1100
С	Overall Height - mm	2350
D	Crawler base - mm	1230
Е	Track length - mm	1564
F	Counterweight Clearance - mm	465
G	Track height - mm	346
Н	Track Shoe Width - mm	230
1	Track Gauge - mm	1070/760
J	Overall Width - mm	1300/990
K	Dozer Blade height-mm	250
а	Maximum boom swing angle to the left - 。	75
β	Maximum boom swing angle to the right	60

DXCMG 



# Standard And Optional Equipment



#### ■ Working range

	XE20E	One-piece boom
	Boom length - mm	1810
	Arm length - mm	1190
	Bucket capacity - m³	0.04
А	Max. digging height- mm	3620
В	Max. Dumping Height - mm	2560
С	Max. digging depth - mm	2580
D	Max. Vertical Wall Digging Depth- mm	2140
Е	Max. Digging Radius - mm	4120
F	Max. digging reach at ground level- long arm - mm	4070
G	Min. Swing Radius- mm	1520
Н	Max. Dozer Lifting Height - mm	230
I	Max. Dozer Cutting Depth- mm	230

#### ■ Engine

Air cleaner	•
Dual element air filter	•
Cylinder engine oil filter	•
Cylinder fuel main filter	•
Radiator auxiliary water tank	•
Oil-water separator	•
Alternator	•

#### ■ Hydraulic System

•
•
•
•
•
0
0
•
•
•
•

#### ■ Cab & Interior

•
0
•
•
•

#### ■ Undercarriage

Track tensioning mechanism	•
Retractable chassis	•
230mm rubber track	•
Dozer blade	•
Rubber track	•

#### ■ Working mechanism

■ Counterweight		

#### ■ Lubrication system

Centralized lubrication system of slewing motor, slewing support

#### ■ Safety

,	
Dozer blade holding valve	0
Boom safety valve	0
Arm safety valve	0
Left and right rearview mirrors	•
Cab with TOPS/ROPS function	•
Cab with TOPS/OPG/POPS function	0



 Some of this standard or optional equipment may not be available for certain markets.
 Pictures may include attachments and optional equipment that are not available in your area.
 Materials and specifications are subject to change without advance notice.
 Please contact your local XCMG dealer for more information on availability or to customize your machine to suit your application requirements.

## Optimum Services, XCMG Guaranteed

Extension of

warranty



XCMG-approved

attachments







solutions





Maintenance contract



**Telematics** 



Genuine parts

The XCMG group has built a strong reputation based on the quality, reliability, and durability of its construction machinery. What's more, XCMG has gradually established a service network to constantly provide its local integrated and highly efficient complete solutions for all customers.



In order to respond to your needs as fast as possible, XCMG experts are on their way to your job site from one of our facilities near you. A full range of services is available in order to reduce your total cost of ownership and increase your revenue.





















